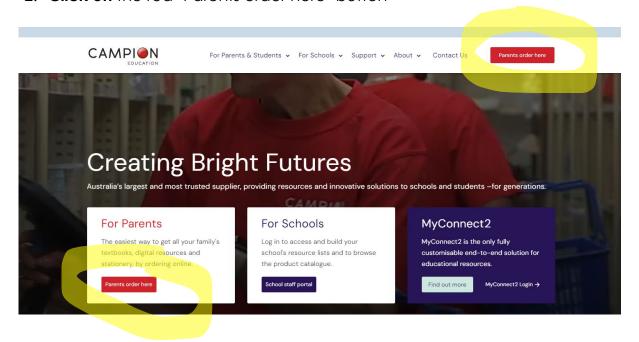
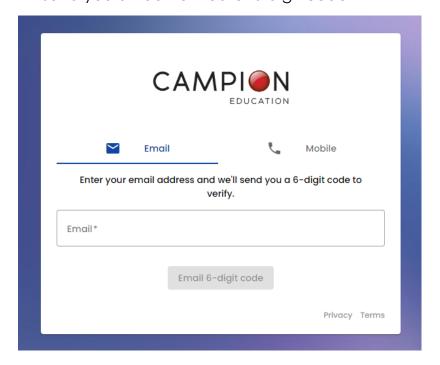


How to place an order with Campion

- 1. Log in Campion https://campion.com.au/
- 2. Click on the red 'Parents order here' button



3. **Jump into Campion's online ordering -** Enter your email or mobile and Campion will send you an authenticator 6-digit code



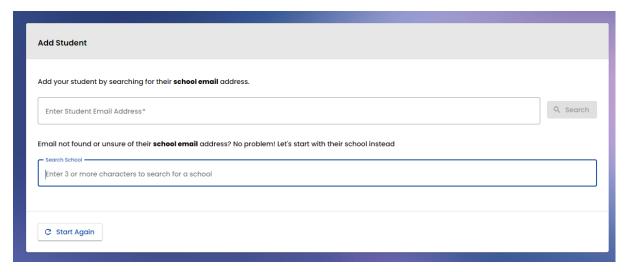




4. **Start your order** - First time users will arrive at the Dashboard. Tap on Order Now when you're ready to place an order.



5. **Add your child** - add your child's school email address or search for Cairns School of Distance Education and then use your child's name and Resource List Code or click on 'Request code' and Campion will send it to you.



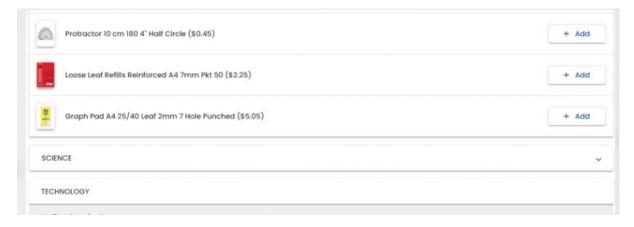
6. Place your order - once you have your child, select year level and tap 'Continue'.

☐ YE	AR SEVEN (2023)
☐ YE	AR EIGHT (2023)
☐ YE	AR NINE (2023)
✓ YE	AR TEN (2023)
☐ YE	AR ELEVEN (2023)
☐ YE	AR TWELVE (2023)





7. **Place your order** - use arrow keys on the right to +add resources that you would like to purchase.



- 8. **Delivery options** below the order, you will see delivery options available to you, which may include home delivery, school delivery, or click and collect. Make your selection and tap 'Continue'.
- 9. **Review and pay** check summary of order, payment details and delivery details.
- 10. **Track your order** log into your Campion account and see the status of your order. Once the order has been dispatched from the Campion warehouse, you'll get an email with the Australia Post tracking details.
- 11. **If you need assistance**, please <u>try our FAQs</u> or <u>contact Campion</u>.

